



Developing an Outcomes-Focused SPIL: Three Easy Steps

Module 4

A series of online workshops for SILCs
Facilitated by:
Mike Hendricks, Ph.D.



Review of Module #3

- Measurable indicators
- Geographic scope
- Target performance level after three years
- Target progress between now and year three



Turn Generalities Into Specifics

Specific Objective	Measurable Indicator	Geographic Scope	Target Performance Level for Year 3	Target Progress Between Now and Year 3
Those network members "in need" receive help to enhance their capabilities	# and % of network members officially designated as being "in need" that had at least one (1) in-person or telephone consultation with an assigned "successful mentor" organization in the network during at least eight (8) of the 12 months of the past fiscal year	Statewide, but only selected network members	Year 3= 80%	Now = 30% Year 1 = 50% Year 2 = 70%
Objective				
Objective				
Objective				



Three Easy Steps

- Decide what you want to achieve
 - Mission, goals, <u>objectives</u>, partial logic model
- Turn generalities into specifics
 - Measurable indicators, geographic scope, target performance level after three years, target progress between now and year three
- Develop an action strategy to achieve each Objective
 - Necessary activities, lead organization, key partners, resources needed, funding sources

ilra

Module #4

Develop an action strategy to achieve each Objective:

- Necessary activities
- Lead organization
- Key partners
- Resources needed
- Funding sources

Develop an action strategy to achieve each of your Objectives



- Now you know exactly what you want to achieve—very specifically
- But how are you going to achieve each Objective?
- This is your Action Strategy—it has five (5) parts
- Add this information to your SPIL Planning Table (Action Strategy)

SPIL Planning Table—(Action Strategy)

Specific Objective	Necessary Activities	Lead Organization	Key Partner(s)	Resources Needed	Funding Sources
Objective					



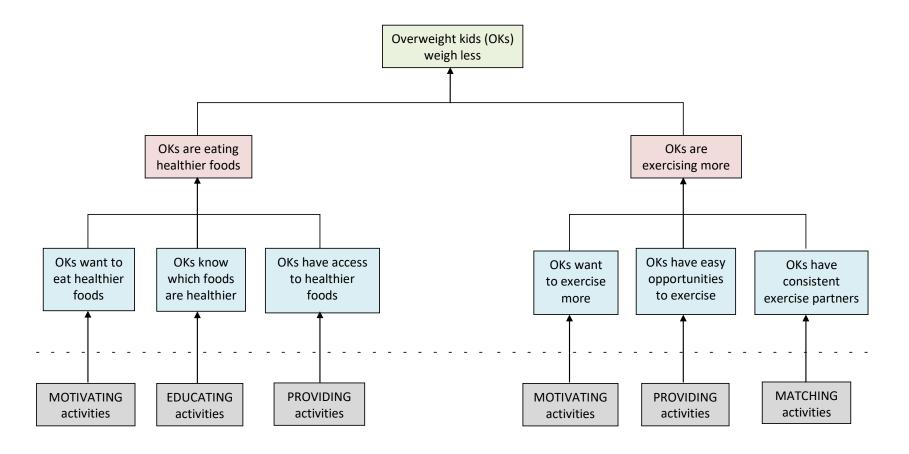
Start With Your Activities

A. Determine the Activities needed to achieve each Objective

- What your total state IL program will actually do to achieve your Objectives: "-ing" words such as training, surveying, disseminating, etc.
- One or more Activities for each Objective
- These Activities will obviously be *different* for each different Objective
- Display these Activities right under each Objective on your logic model



Logic Model for a Non-IL Program





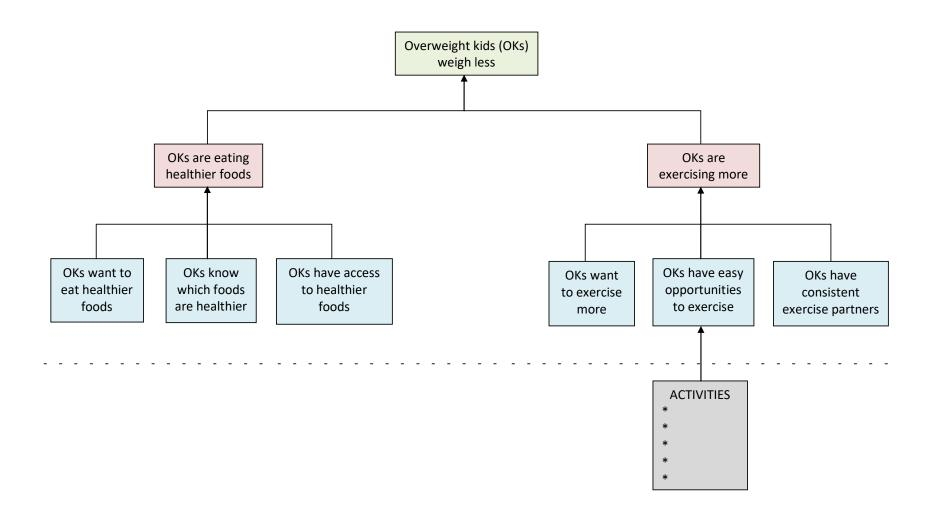
Objectives vs. Activities?

 Objectives = Changes you want to <u>result</u> among persons' lives or institutions; how the world will be different because of the activities (action steps) that are done

 Activities = What will be <u>done</u> to achieve these desired results or outcomes; the actions that will be conducted with the available resources to change the world.



What Activities Are Needed Here?





Indicators for a Non-IL Program

Objective for Overweight Kids Program	Possible Measurable Indicators for this Objective
Overweight kids (OKs) have easy opportunities to	# and % of OKs whose school offers a physical exercise (PE) class at least three days per week
exercise	# and % of OKs who have a free or low-cost recreation facility of some sort (gym, playground, park, pool, outdoor course, etc.) within one (1) mile of their home
	# and % of OKs who have a functioning piece of aerobic exercise equipment in their home
	# and % of OKs whose parents are willing to let them walk briskly in the streets/roads outside their home



So, It's Important to Remember....

- Obviously the Activities depend on the Objective
- But since an Objective is just a "nice concept" until you specify an indicator....
- Your Activities <u>really</u> depend on the <u>indicator</u> of that Objective, right?
- For example...

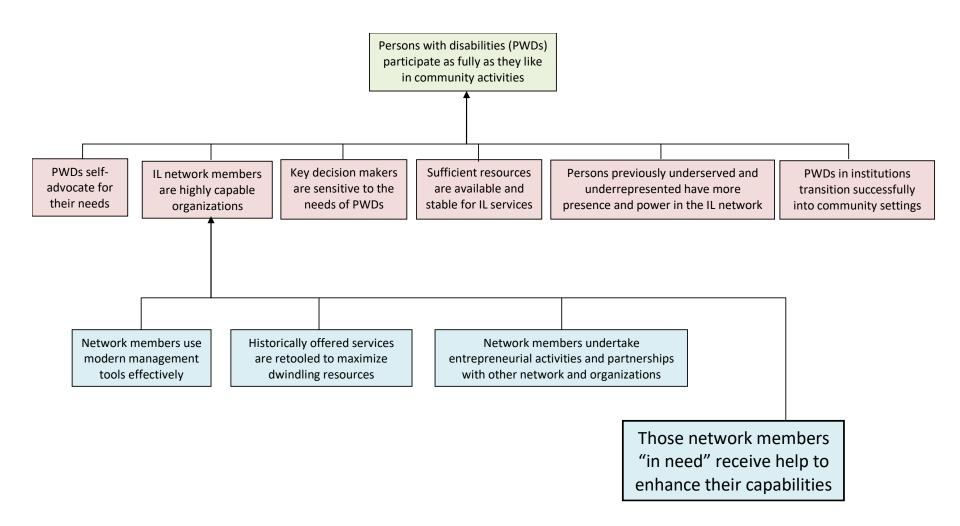
Your Activities Depend On Your Indicators



Objective for Overweight Kids Program	Possible Measurable Indicators (Definitions) of this Objective	Possible Activities Necessary to Achieve Each Objective/Indicator
	# and % of OKs whose school offers a physical exercise (PE) class at least three days per week	 Encouraging the school board to adopt PE into the curriculum Helping each school to offer PE ?
Overweight kids (OKs) have easy opportunities to exercise	# and % of OKs who have a <u>free or low-cost recreation facility</u> of some sort (gym, playground, park, pool, outdoor course, etc.) within one (1) mile of their home	 Encouraging the relevant government and private decision makers to open enough recreation facilities ?
	# and % of OKs who have a functioning piece of aerobic exercise equipment in their home	 Gaining permission of select parents Providing equipment to select homes ?
	# and % of OKs whose parents are willing to let them walk briskly in the streets/roads outside their home	 Encouraging parents to allow walking Asking police for more security ?

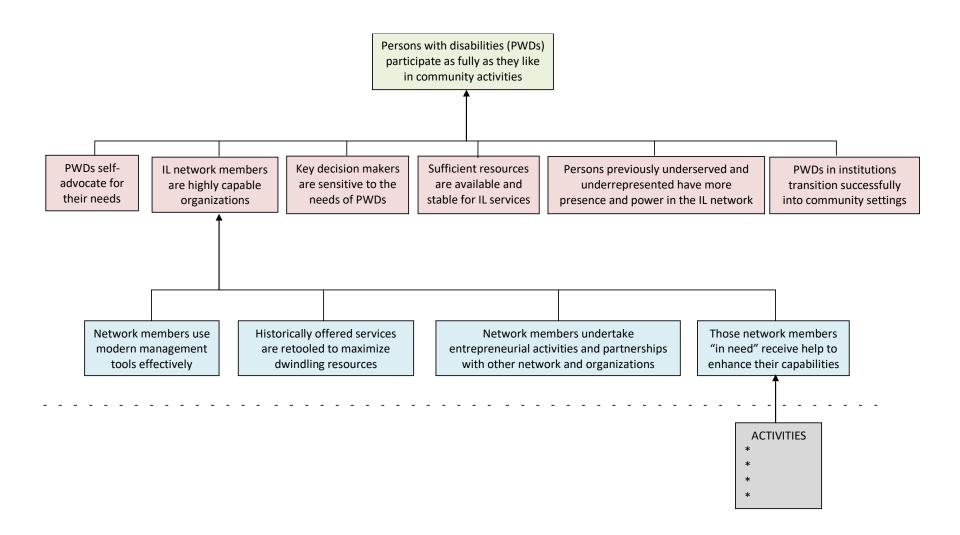


Remember Our Sample IL Objective?





What Activities Are Needed Here?





We Identified Two Possible Indicators

SPIL Objective	Possible Measurable Indicators
Those network members "in need" receive help to enhance their capabilities	# and % of network members officially designated as being "in need" that receive at least 10 hours of TA from a designated outside TA contractor during at least eight (8) of the 12 months of the past fiscal year
	# and % of network members officially designated as being "in need" that experience at least one (1) in-person or telephone consultation with an assigned "successful mentor" organization in the network during at least eight (8) of the 12 months of the past fiscal year
	Other possibilities?
	Other possibilities?

Our Activities Depend On Our Indicator

Objective for IL Program	Possible Measurable Indicators (Definitions) of this Objective	Possible Activities Necessary to Achieve Each Objective/Indicator
Those network members "in need" receive help to enhance their capabilities	# and % of network members officially designated as being "in need" that received at least 10 hours of TA from a designated outside TA contractor during at least eight (8) of the 12 months of the past fiscal year	 Designating "in need" network members Hiring an outside contractor Encouraging "in need" members to work with the outside contractor Monitoring contractor's TA work ?
	# and % of network members officially designated as being "in need" that had at least one (1) in-person or telephone consultation with an assigned "successful mentor" organization in the network during at least eight (8) of the 12 months of the past fiscal year	 Designating "in need" network members Recruiting mentor organizations Matching "in need" members with mentors Encouraging "in need" members to consult with their mentor Monitoring mentors' consultations ?

Key Quote: "Indicators Determine Activities"

Objective for IL Program	Possible Measurable Indicators (Definitions) of this Objective	Possible Activities Necessary to Achieve Each Objective/Indicator
Those network members "in need" receive help to enhance their capabilities	# and % of network members officially designated as being "in need" that received at least 10 hours of TA from a designated outside TA contractor during at least eight (8) of the 12 months of the past fiscal year	 Designating "in need" network members Hiring an outside contractor Encouraging "in need" members to work with the outside contractor Monitoring contractor's TA work ?
	# and % of network members officially designated as being "in need" that had at least one (1) in-person or telephone consultation with an assigned "successful mentor" organization in the network during at least eight (8) of the 12 months of the past fiscal year	 Designating "in need" network members Recruiting mentor organizations Matching "in need" members with mentors Encouraging "in need" members to consult with their mentor Monitoring mentors' consultations ?

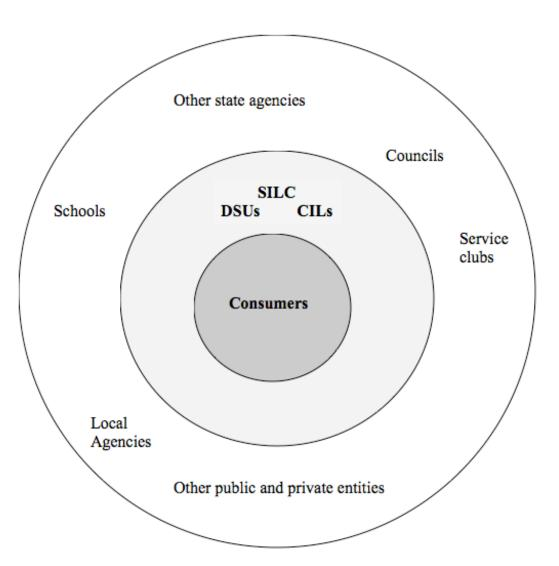


Examples of Actual IL Activities

- Funding various organizations
- Providing technical assistance
- Administering a survey
- Matching different groups
- Hiring a contractor
- Collaborating with other agencies
- Training different groups of people
- Testifying before various groups
- Providing direct services to individuals
- Developing new tools
- Organizing consumers
- Many, many others....



B. Add the Lead Organization



- Important for the buck to stop some ONE place
- CILs, DSU(s), or SILC might usually be the lead
- But maybe not always?

ilra

Add Key Partners and Resources Needed

C. Agree on key partners for each Objective

- Other organizations may need to be involved, too
- Important to plan from the beginning

D. Document the resources needed to achieve each Objective

- Generally in \$\$ terms
- As closely as possible, but may not be perfect



Add Funding Sources

E. Clarify funding sources

Part B? Part C? Chapter 2—Older Blind? Other sources of funds?

Let's Put It All Together—Action Strategy

Specific Objective	Necessary Activities	Lead Organization	Key Partner(s)	Resources Needed	Funding Sources
Those network members "in need" receive help to enhance their capabilities					
Objective					
Objective					



Necessary Activities

Specific Objective	Necessary Activities	Lead Organization	Key Partner(s)	Resources Needed	Funding Sources
Those network members "in need" receive help to enhance their capabilities	 Designating "in need" network members Recruiting mentor organizations Matching "in need" members with mentors Encouraging "in need" members to consult with their mentor Monitoring mentors' consultations ? 				
Objective					
Objective					



Lead Organization

Specific Objective	Necessary Activities	Lead Organization	Key Partner(s)	Resources Needed	Funding Sources
Those network members "in need" receive help to enhance their capabilities	 Designating "in need" network members Recruiting mentor organizations Matching "in need" members with mentors Encouraging "in need" members to consult with their mentor Monitoring mentors' consultations ? 	Contractor*			
Objective					
Objective					

^{*} Although a Contractor is suggested in this example, this is one of several possible entities that could perform the activity, including the DSU or other State agencies. It's important to remember that the SILC does not implement the SPIL but can have a lead role in communicating with and linking up those who do implement.



Key Partners

Specific Objective	Necessary Activities	Lead Organization	Key Partner(s)	Resources Needed	Funding Sources
Those network members "in need" receive help to enhance their capabilities	 Designating "in need" network members Recruiting mentor organizations Matching "in need" members with mentors Encouraging "in need" members to consult with their mentor Monitoring mentors' consultations ? 	Contractor	SILC, CILs, DSU		
Objective					
Objective					



Resources Needed

Specific Objective	Necessary Activities	Lead Organization	Key Partner(s)	Resources Needed	Funding Sources
Those network members "in need" receive help to enhance their capabilities	 Designating "in need" network members Recruiting mentor organizations Matching "in need" members with mentors Encouraging "in need" members to consult with their mentor Monitoring mentors' consultations ? 	Contractor	SILC, CILs, DSU	\$15,000	
Objective					
Objective					



Funding Sources

Specific Objective	Necessary Activities	Lead Organization	Key Partner(s)	Resources Needed	Funding Sources
Those network members "in need" receive help to enhance their capabilities	 Designating "in need" network members Recruiting mentor organizations Matching "in need" members with mentors Encouraging "in need" members to consult with their mentor Monitoring mentors' consultations ? 	Contractor	SILC, CILs, DSU	\$15,000	Part B
Objective					
Objective					

ilra

Now It's Your Turn

- Stop this video
- Use the same 2-3 Objectives you used for the previous exercise
- Just as you did before, write these 2-3 Objectives in column 1 of your SPIL Planning Table (Action Strategy)
- For each Objective, fill in columns 2-6:
 - Necessary activities
 - Lead organization
 - Key partner(s)
 - Needed resources
 - Funding source
- Work together on this, until you have a product all of you are comfortable with
- Turn this video back on



Let's Review Your Action Strategy

- As a group, review your Action Strategy:
 - Necessary activities
 - Lead organization
 - Key partner(s)
 - Resources needed
 - Funding source



Are Your Activities The Right Ones?

- Is each of your activities tied to improving a specific Objective (and especially a specific indicator of that Objective)?
- What makes you think that doing that particular activity will improve that particular indicator?
- Does any activity try to do more than it's designed to do (e.g., improve another Objective or even a Goal)?
- Is each of your activities absolutely necessary?
- Are there any activities you forgot to include?

Is Your Lead Organization the Right One?"

- Have you considered all possibilities, not just the traditional "Big Three" of CILs, DSU(s), and SILC?
- Have you systematically thought about the advantages and disadvantages of each possibility?
- Is the "best" organization committed to doing all the work that will be needed?
- Does the preferred organization work well with the other members of the IL network?



Have You Involved All Key Partners?

- Have you thought carefully about whether partners are even needed and, if so, in order to accomplish what particular tasks?
- Have you considered all possibilities, not just the traditional "Big Three" of SILC, DSU(s), and CILs?
- Have you systematically thought about the advantages and disadvantages of each possibility?
- Would the "best" partners work effectively on their own and with the lead organization?



Do You Know the Resources Needed?

- Have you done any of these activities before and, if so, do you know how much each costs on a per unit basis?
- If not, can you get cost estimates from experts in your state, in other states, at ILRU, etc.?
- Are you comfortable that these general cost estimates will apply in your particular situation?
- Have you deliberately tried to identify some possible unexpected costs for each activity?

Have You Identified the Funding Source?

Are funds likely to be available through. . .

- Part B?
- Part C?
- Chapter 2—Older Blind?
- Title I, Innovation & Expansion?
- Social Security Reimbursement?
- State funds (if appropriated)?
- Other Public and Private Funds?

(Remember that a good working relationship among the core IL Network partners is essential to ensuring appropriate and equitable identification of funding options.)



Your Turn—One More Time

- Stop this video
- As a group, review your Action Strategy:
 - Necessary activities
 - Lead organization
 - Key partner(s)
 - Resources needed
 - Funding source
- Improve your Action Strategy based on this review
- Congratulate yourselves on learning Step 3!
- Turn this video back on for one final action

Let's Create the Full SPIL Planning Table

- Add together your Specifics (from Module 3) and your Action Strategy (from Module 4)
- The combined table will describe exactly which Objectives you're trying to achieve (Specifics)...
 ... and also exactly how you're going to achieve each one (Action Strategy)
- Simply put together the two tables you've already developed

Full SPIL Planning Table



Specific Objective	Specifics of Each Objective				Action Strategy for Achieving Each Objective				
	Measurable Indicators	Geographic Scope	Target Performance Level for Year 3	Target Progress Between Now and Year 3	Necessary Activities	Lead Organization		Resources Needed	Funding Sources
Those network members "in need" receive help to enhance their capabilities	# and % of network members officially designated as being "in need" that had at least one (1) in-person or telephone consultation with an assigned "successful mentor" organization in the network during at least eight (8) of the 12 months of the past fiscal year	Statewide, but only selected network members	Year 3 = 80%	Now = 30% Year 1 = 50% Year 2 = 70%	 Designating "in need" network members Recruiting mentor organizations Matching "in need" members with mentors Encouraging "in need" members to consult with their mentor Monitoring mentors' consultations 	Contractor	SILC, CILs, DSU	\$15,000	Part B
Objective									
Objective									

Our advice about your logic model and SPIL Planning Table



- 1. These two tools will help you polish your SPIL.
- However, at this time, RSA's online MIS system cannot accept logic models or tables directly.
- 3. Our advice:
 - * Create a logic model and SPIL Planning Table for your own benefit (and for your audiences).
 - * Cut and paste your Mission and Goals into RSA's section 1.1.
 - * Cut and paste your Objectives, Indicators, and Activities into RSA's section 1.2A.



SILC-NET Attribution

Support for development of this program was provided by the U.S. Department of Education, Rehabilitation Services Administration under grant number H132B120001. No official endorsement of the Department of Education should be inferred. Permission is granted for duplication of any portion of this PowerPoint presentation, providing that the following credit is given to the project: **Developed as part** of the SILC-NET, a project of the IL-NET, an ILRU/NCIL/APRIL National Training and Technical **Assistance Program.**